



Trampoliere H54 ø50 Coffee Table

design Roberto Paoli, 2013

Trampoliere coffee table with three-star base in metal. Top in melamine or HPL.

Available in three variants: H34 Ø70, H44 Ø60, H54 Ø50.

Colors and Materials



Hpl cemento

Hpl corten

White hpl white core

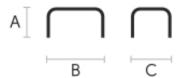
Dimensions

White hpl black core Black hpl

Coating

Melamine

8 Colors



Volumetric Details

Weight 14.5 Kg Volume 0.15 mc Package 2

	A (cm)	B (cm)	C (cm)
Trampoliere H54 (cm) (inch)	54 21.3	50 19.7	50 19.7
Trampoliere H34 (cm) (inch)	34 13.4	70 27.6	70 27.6
Trampoliere H44 (cm) (inch)	44 17.3	60 23.6	60 23.6





design Roberto Paoli, 2013

Trampoliere coffee table with three-star base in metal. Top in melamine or HPL.

Available in three variants: H34 Ø70, H44 Ø60, H54 Ø50.



Colors and Materials

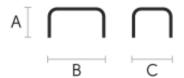
Structure



Coating



Dimensions



Volumetric Details

Weight 15.5 Kg Volume 0.2 mc Package 2

	Α .	В	C
	(cm)	(cm)	(cm)
	(inch)	(inch)	(inch)
Trampoliere H34 (cm)	34	70	70
(inch)	13.4	27.6	27.6
Trampoliere	44	60	60
H44 (cm) (inch)	17.3	23.6	23.6
Trampoliere	54	50	50
H54 (cm) (inch)	21.3	19.7	19.7





Trampoliere H44 ø60 Coffee Table

design Roberto Paoli, 2013

Trampoliere coffee table with three-star base in metal. Top in melamine or HPL.

Available in three variants: H34 Ø70, H44 Ø60, H54 Ø50.

Colors and Materials



Hpl cemento

Hpl corten


White hpl white core

Dimensions

White hpl black core Black hpl

Melamine

8 Colors



Volumetric Details

Weight 13.5 Kg Volume 0.16 mc Package 2

	Α	В	С
	(cm)	(cm)	(cm)
	(inch)	(inch)	(inch)
Trampoliere H44 (cm) (inch)	44 17.3	60 23.6	60 23.6
Trampoliere H34 (cm) (inch)	34 13.4	70 27.6	70 27.6
Trampoliere H54 (cm) (inch)	54 21.3	50 19.7	50 19.7





Trampoliere H107 Bistro **Table**

design Roberto Paoli, 2013

Table with 3-pointed base in lacquered or chromed steel. The lacquered version can be used outdoors.

Maximum tray size 80x80 cm (31.5x31.5 in) or ø90 cm (35.4 in).

Colors and Materials



Coating



Melamine 8 Colors



Transparent glass



Extra clear glossy white glass



White hpl black core Black hpl






Hpl cemento





White hpl white core

Dimensions



	Α	В	С
	(cm)	(cm)	(cm)
	(inch)	(inch)	(inch)
Trampoliere (cm) (inch)	107 42.1	50 19.7	50 19.7

Volumetric Details

Weight 11.5 Kg Volume 0.27 mc Package 2

Materials Certifications

Transparent glass

Tempered glass tops are elegant and shiny. The interaction with the surrounding light enhances their brilliance and increases their timeless charm.

Tempered glass is glass that has been subjected to a special treatment that involves gradual heating, followed by sudden air cooling. This procedure allows the transformation into a more resistant and safer glass, as, in case of breakage, it will shatter into small harmless fragments. Tops in tempered glass may have slight scratches due to sliding on the oven rollers. In addition, any dots and rings on the surface, visible in light or backlight conditions, prove that the tempera process has been carried out.

CLEANING AND MAINTENANCE

Glass tops do not require any particular maintenance, and cleaning is simple and effective. In general, for daily cleaning, use a specific microfiber cloth moistened with hot water or detergents formulated for glass surfaces. For stubborn stains, use non-abrasive cleaning products or detergents. To remove any dried residues deposited on the surface, proceed with the use of a wooden or plastic scraper. Do not use rough or abrasive sponges. For all tops we recommend avoiding direct contact with sharp or pointed tools, as well as avoid placing very cold or very hot containers directly on the glass tops. These tips are cleaning recommendations and do not guarantee complete stain removal. We recommend that you always test the cleaning method on a hidden part of the item to check the resistance of the material.

Colour samples are to be considered approximate for each product. Slight color differences between a lot and the other are to be considered normal.

Materials Certifications

Extra clear glossy white glass

Tempered glass tops are elegant and shiny. The interaction with the surrounding light enhances their brilliance and increases their timeless charm.

Tempered glass is glass that has been subjected to a special treatment that involves gradual heating, followed by sudden air cooling. This procedure allows the transformation into a more resistant and safer glass, as, in case of breakage, it will shatter into small harmless fragments. Tops in tempered glass may have slight scratches due to sliding on the oven rollers. In addition, any dots and rings on the surface, visible in light or backlight conditions, prove that the tempera process has been carried out.





Trampoliere H73 Bistro **Table**

design Roberto Paoli, 2013

Table with 3-pointed base in lacquered or chromed steel. The version with lacquered structure can be used outdoors.

Maximum tray size 80x80 cm (31.5x31.5 in) or ø90 cm (35.4 in).

Colors and Materials



Coating



Melamine 8 Colors



Transparent glass



Extra clear glossy white glass



Black hpl



White hpl black core Hpl cemento

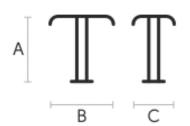






White hpl white core

Dimensions



	Α	В	С
	(cm)	(cm)	(cm)
	(inch)	(inch)	(inch)
Trampoliere H73 (cm) (inch)	73 28.7	50 19.7	50 19.7

Volumetric Details

Weight 10.5 Kg Volume 0.23 mc Package 2

Materials Certifications

Transparent glass

Tempered glass tops are elegant and shiny. The interaction with the surrounding light enhances their brilliance and increases their timeless charm.

Tempered glass is glass that has been subjected to a special treatment that involves gradual heating, followed by sudden air cooling. This procedure allows the transformation into a more resistant and safer glass, as, in case of breakage, it will shatter into small harmless fragments. Tops in tempered glass may have slight scratches due to sliding on the oven rollers. In addition, any dots and rings on the surface, visible in light or backlight conditions, prove that the tempera process has been carried out.

CLEANING AND MAINTENANCE

Glass tops do not require any particular maintenance, and cleaning is simple and effective. In general, for daily cleaning, use a specific microfiber cloth moistened with hot water or detergents formulated for glass surfaces. For stubborn stains, use non-abrasive cleaning products or detergents. To remove any dried residues deposited on the surface, proceed with the use of a wooden or plastic scraper. Do not use rough or abrasive sponges. For all tops we recommend avoiding direct contact with sharp or pointed tools, as well as avoid placing very cold or very hot containers directly on the glass tops. These tips are cleaning recommendations and do not guarantee complete stain removal. We recommend that you always test the cleaning method on a hidden part of the item to check the resistance of the material.

Colour samples are to be considered approximate for each product. Slight color differences between a lot and the other are to be considered normal.

Materials Certifications

Extra clear glossy white glass

Tempered glass tops are elegant and shiny. The interaction with the surrounding light enhances their brilliance and increases their timeless charm.

Tempered glass is glass that has been subjected to a special treatment that involves gradual heating, followed by sudden air cooling. This procedure allows the transformation into a more resistant and safer glass, as, in case of breakage, it will shatter into small harmless fragments. Tops in tempered glass may have slight scratches due to sliding on the oven rollers. In addition, any dots and rings on the surface, visible in light or backlight conditions, prove that the tempera process has been carried out.