# STUDIO OUTDOOR -

KRISTIAN SOFUS HANSEN & TOMMY HYLDAHL

# YEAR

2023

# ENVIROMENT

Outdoor

CATEGORY Seating

MADE IN Italy

#### MATERIAL

A marine plywood structure and medium firm Quickdry foam.

#### VARIATIONS

Sunbrella Savane: Coconut J233\* \* In order to be UK compliant: Sunbrella Natté: Heather 10029 Sunbrella Savane: Whisper J349\*\* \*\* In order to be UK compliant: Sunbrella Natté: Canvas 10021

# CARE

Follow care instruction on norr11.com/professionals

#### WEIGHT

STUDIO SMALL Net Weight: 18,0 kg Gross Weight: 21,0 kg

STUDIO LARGE

Net Weight: 39,0 kg

STUDIO OTTOMAN

Net Weight: 22,0 kg

Gross Weight: 25,0 kg

Gross Weight: 42,0 kg

STUDIO MEDIUM Net Weight: 24,0 kg Gross Weight: 26,5 kg

STUDIO CORNER Net Weight: 40.0 kg Gross Weight: 42,5 kg

STUDIO OTTOMAN CLASSIC

Net Weight: 20,0 kg

Gross Weight: 23,0 kg

Gross Weight: 1,4 kg

STUDIO CURVE Net Weight: 35,0 kg Gross Weight: 38,0 kg

STUDIO ARMREST Net Weight: 2,0 kg Gross Weight: 4,0 kg

LARGE CUSHION

Net Weight: 1,7 kg

Gross Weight: 2,0 kg

SMALL CUSHION Net Weight: 1,1 kg

#### PACKAGING DIMENSIONS


STUDIO SMALL - W 95 CM / D 100 CM / H 80 CM STUDIO MEDIUM - W 135 CM / D 95 CM / H 80 CM STUDIO LARGE - W 150 CM / D 100 CM / H 80 CM STUDIO CORNER - W 125 CM / D 125 CM / H 80 CM STUDIO CURVE - W 130 CM / D 125 CM / H 80 CM STUDIO OTTOMAN -W 95 CM / D 100 CM /H 80 CM STUDIO OTTOMAN CLASSIC - W 95 CM / D 100 CM / H 80 CM STUDIO ARMREST - W 25 CM / D 55 CM / H 23 CM LARGE CUSHION - W 62 CM / D 52 CM / H 22 CM SMALL CUSHION - W 52 CM / D 42 CM / H 22 CM

A Studio Outdoor is inspired by late 70s sofa styles, refined in a

contemporary way - giving the series a unique identity. Each module of Studio articulates soft and welcoming lines ideally suited for living, socialising and relaxing where one can feel totally at ease. The armrest cushion is loose and can be moved and repositioned across the series.



SAVANE COCONUT



2023

STUDIO OUTDOOR — 2023

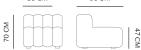
KRISTIAN SOFUS HANSEN & TOMMY HYLDAHL

### MODULES & DIMENSIONS

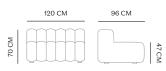












STUDIO LARGE W 120 CM / D 96 CM / H 70 CM SH 47 CM





STUDIO CORNER W 110 CM / D 96 CM / H 70 CM SH 47 CM / SD 61 CM



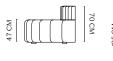
**STUDIO OTTOMAN** W 80 CM / D 96 CM / H 47 CM



LARGE CUSHION W 60 CM / H 50 CM



STUDIO MEDIUM W 80 CM / D 96 CM / H 70 CM SH 47 CM





STUDIO CURVE W 125 CM / D 96 CM / H 70 CM SH 47 CM / SD 61 CM







STUDIO OTTOMAN CLASSIC W 80 CM / D 90 CM / H 47 CM





SMALL CUSHION W 50 CM / H 40 CM



# NORR11